Saskatchewan Parks Classroom Resources

Activity Summary:

Activity Name:	
Curriculum	
Outcomes:	





Information for Teachers

A Note from SaskParks, to You:

These resources were created by SaskParks' Visitor Experience team to bring joy of nature exploration to your classroom. We hope that your class is able to enjoy the outdoor experience that our parks have to offer by utilizing these activities designed to inspire learning!

How to Print This Activity:

- 1. Open this file in Adobe Acrobat
- 2. Select "Print"
- 3. Select the number of copies you want to print
- 4. Under "Pages to Print" select "Pages" and in the space to the right, type in your preferred activity pages.
- 5. Select "Print" in the bottom right hand corner

Additionally, if you wish to print this as a smaller booklet, follow steps 1 - 4 above, and then:

- 1. Under "Page Sizing & Handling," select "Booklet"
- 2. Select "Print" in the bottom right hand corner
- 3. Once printed, fold the booklet down the middle of the page. No staples required!

It is recommended you print one copy to start to ensure it prints correctly.

Life Cycles



What is a Life Cycle?







A life cycle is the circle of stages that living things go through.

A life cycle begins with birth and ends with death.

Even YOU have a life cycle!








Life Stages of a Frog

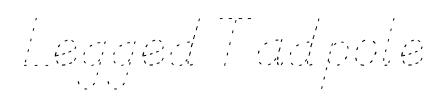








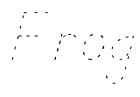













The Frog Life Cycle







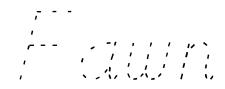







Life Stages of a Deer



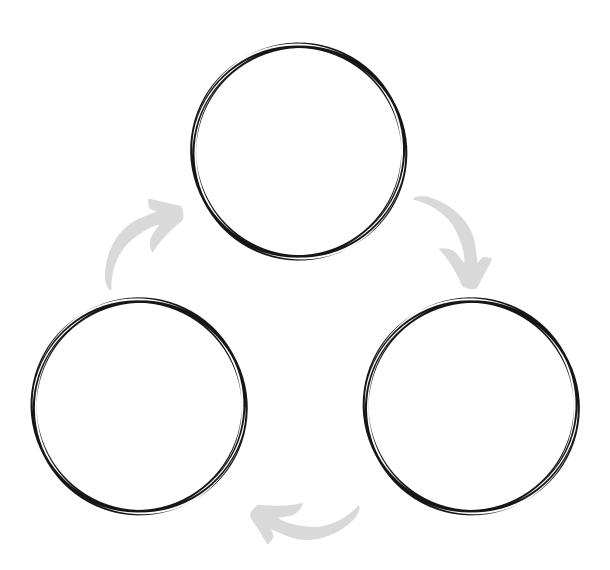


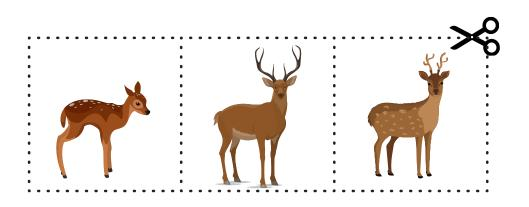




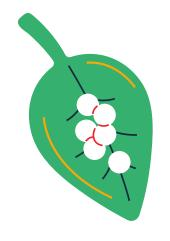


The Deer Life Cycle





Life Stages of a Butterfly





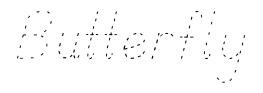




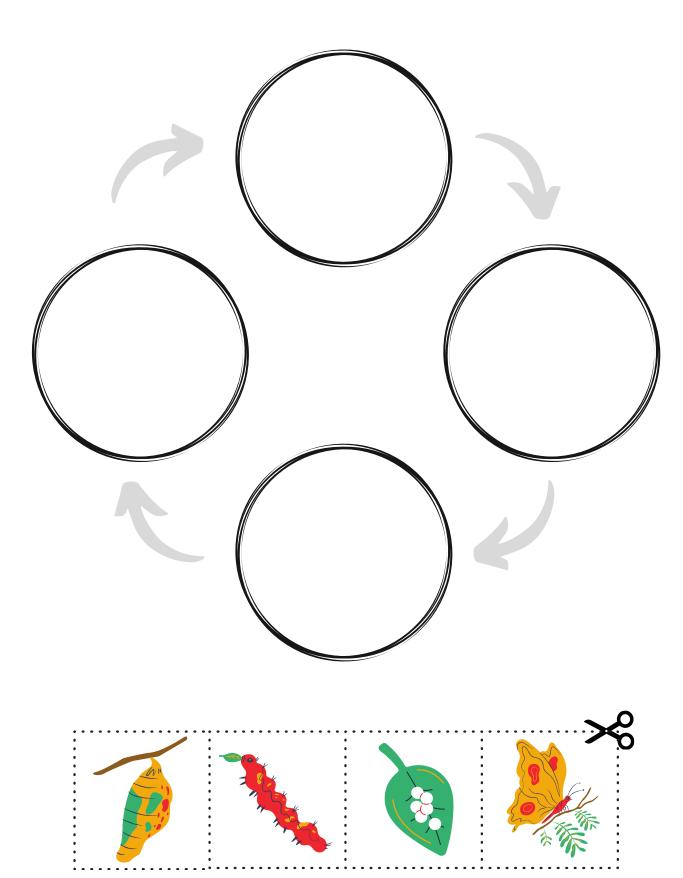










The Butterfly Life Cycle



The Stages of a Bird













The Bird Life Cycle

